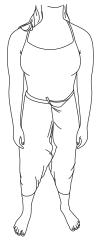
Bare-skim is for use on naked skin. Use Bare-skim on dry or damp skin. For best results skin should be as dry as possible. With the aid of Bare-skim most people can get a tech suit fully on within 15 minutes or less.



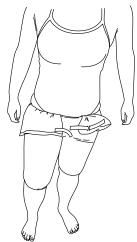
Fasten Bare-skim around waist & ankles. Follow instructions on the tech suit.



Pull suit up each leg then up to waist. Ankle fasteners may come apart.



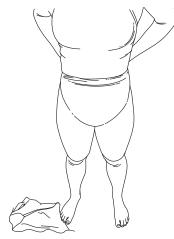
Adjust suit over Bare-skim as needed. Detach & roll ankle fasteners up in material, tuck-up under knees of suit to each side.



With tech suit over the waist, fold top of suit straight down over the hips.



5. Unfasten waist and gather Bare-skim to each side. Pull Bare-skim up and out at each side.



Continue with tech suit instructions for chest & arms.